Watchdog Time-Relay Type WD100V

WD100V



Part number:

Z224319

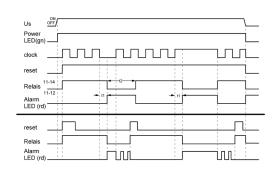
In the control technology of today, the number of industrial PCs (IPC) partly with decentralized intelligence constantly increases. Individual processes are controlled independent of each other. In case of failure or malfunction of one component, it can therefore be necessary to switch off the hardware of a complete machine or plant


Time-Relay WD100V is used to make sure that because of malfunctions in the program flow, caused by short-term voltage interruptions for instance, no undefined status are created. The output signal can be evaluated by a superordinate control or directly switched into the

emergency-stop circuit of the machine.

Application:

Monitoring of controls/IPC in packing machines. Monitoring of application software



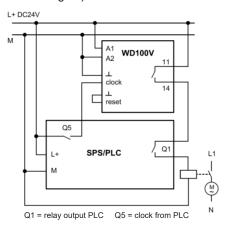


+24 V

Example for application: Release motor

The software of the mmonitored control (PLC, IPC) makes a clock signal at the output Q5 (DC24V, transistor). The relay of the WD100V picks up only when the input recognizes a clock signal. The time between two slopes has to be shorter than the time set at the WD100V (time x scale). When the clock is missing completely or at a missing slope, the output relay of the WD100V opens contacts 11-14 and the motor is switched off respectively switching on is inhibited. When the square signals recovers and the reset-input is closed or supply-voltage is swit-

ched on, the relay picks up again (not earlier than 500 ms after switching off).



Technical Data

Rated supply voltageUs

Contact elements
Contact type

Measuring input clock

Pulse lenth Input Reset

Rated ambient temp. range

Dimensions h x w x d Weight Attachment

Protection housing / terminals

AC/DC 24-240 V, 0/50/60 Hz, <2W, < 3 VA

DC 20,4-297 V, AC 20-264 V 1 change-over contact (co)

Type 3 see "General technical Informations"

app. DC 5/24 V square wave

Relay picked up when square wave voltage is fed Relay is released 1-10.000 ms after last slope

0,5 ... 10.000 ms

Button for Reset / bridge = autoreset

-32°C...+70°C

Design V2: 90 x 35 x 58 [mm]

approx. 100 g

on 35 mm DIN-rail or with screws M4.

IP 30/ IP 20

4